

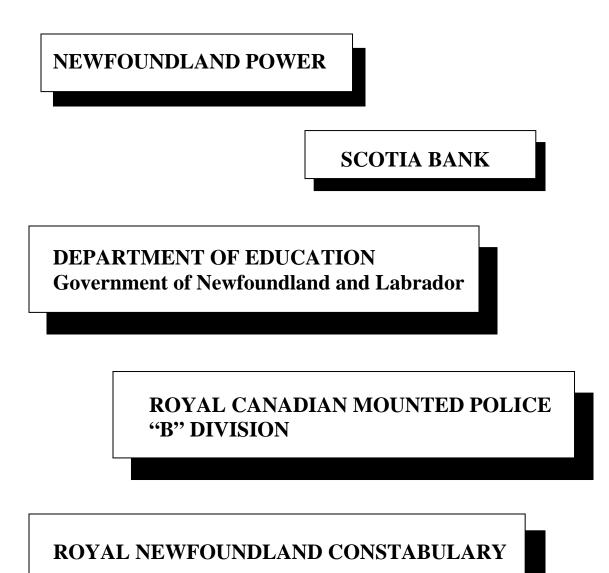
Citizens' Crime Prevention Association of Newfoundland and Labrador





Life. Money. Balance both.™

The CITIZENS' CRIME PREVENTION ASSOCIATION OF NEWFOUNDLAND AND LABRADOR would like to acknowledge and thank its partners in this endeavour:



Thanks and acknowledgement as well to the Clarenville Area Citizens' Crime Prevention Committee who initiated this project.

Written By: Jill Russell & Shawna Hollett

Edited By: Roberta Stanford & Cst. R. F. Baker

CITIZENS' CRIME PREVENTION ASSOCIATION OF NEWFOUNDLAND AND LABRADOR

MEMBER COMMITTEES

- 1. Bonavista
- 2. Exploits Valley
- 3. Clarenville and Area
- 4. Gambo
- 5. Gander and Area
- 6. Happy Valley-Goose Bay
- 7. Harbour Grace and Area
- 8. Marystown
- 9. Mount Pearl
- 10. Nain
- 11. Placentia
- 12. Springdale
- 13. Bay St. George
- 14. St. John's
- 15. Corner Brook
- 16. CBS/Paradise
- 17. Labrador West
- 18. Deer Lake
- 19. Bay D'Espoir
- 20. Botwood and Area
- 21. Hamilton Sound

ASSOCIATE MEMBERS

- 1. Boys and Girls Clubs of Newfoundland and Labrador
- 2. Newfoundland and Labrador Parks and Recreation
- 3. Canadian Red Cross
- 4. Public Legal Information Association of Newfoundland

CORPORATE PROJECT PARTNERS


- 1. Newfoundland Power
- 2. Scotia Bank
- 3. Aliant
- 4. Newfoundland and Labrador Liquor Corporation

MESSAGE TO TEACHERS

This activity booklet is meant as a supplement only. It is not a program. We would advise that you use it as an introduction to the different topics discussed or as a follow-up once you have completed a lesson on the topics in the booklet. Those who have used the program have found that it is an excellent tool to introduce the topics of bullying, teasing, bossiness and intolerance. The children complete the activity sheet and the teacher uses the sheet to engage the students in a discussion about the topic. However, it can just as easily be used to reinforce what has just been taught in class. The classroom teacher should decide on the approach he/she feels most comfortable with.

This booklet addresses the prosocial behaviour skills of positive conflict resolution, caring for others, skills of cooperation and critical thinking. The environment that is most conducive to getting along is characterized by cooperation, a positive approach to solving conflicts and respect for others. Students need too realize that we all need to trust that we will not be teased, insulted or put down. Students need to feel safe as they work and play together in school and out of school. This booklet offers students opportunities to learn about these most important issues. The skills needed to treat others with cooperation and respect are acquired through repetition and modeling. Teachers must not only talk about these issues in a 20 minute period, but they must address them throughout the day as situations arise. They must also model the desired behaviour on a consistent basis.

We would strongly recommend that you send a letter home advising parents of this program and what is being taught. This letter will serve to open communication with parents about prosocial behaviour and the ways in which they can support what is being taught in school. Students are only in school for 5 hours a day. If we want to ensure that the skills taught in this program are used consistently outside the school environment, then parents must be a large part of this learning process. Teachers should stress in this letter that the children will become aware of such problems as teasing, selfishness, intolerance and bossiness and that they will learn ways to solve these problems on their own. Parents should be encouraged to go over the activity booklet with their child and to reinforce the concepts being taught.



Fighting



Sometimes even good friends fight

B.J. Just had a fight with his best friend.



Draw a face to show how B.J. feels We should not use fists or words that

? sad

Mad ?

Glad

?

?

can hurt people!!!!



Fill in the Blanks with the words below.

SHARE	TALK
HURT	HELP

SORRY


- 1. Friends should ______ the problem over.
- 2. Friends should _____ their toys.
- 3. When you fight with your friend, you should always tell them you are ______.
- 4. Friends ______ each other.
- 5. Fighting can _____ your friend.

After a fight you can become friends again!





What's wrong with this picture?



Write in the decoded message Jimmy should say to the bully.





Colour Me

Gee, I guess I'm alone



No one likes to play with people who are bossy. My friends all left me because I always tell them what to do. Now I will not have anyone to play with.




Respect public property.




Colour Me

Violent Play



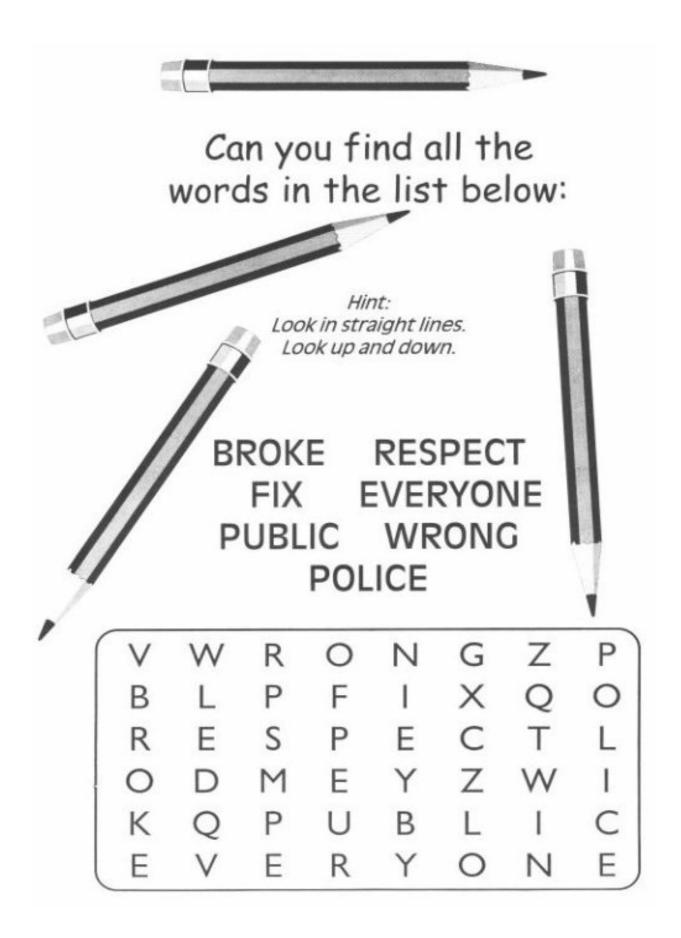
When you play roughly or meanly with other people, it often leads to hurt bodies and hurt feelings!



Place an X in front of the actions that do not respect public property.

- _____1. Throwing your candy wrapper on the ground.
- 2. Watering your neighbour's flowers.
- _____ 3. Breaking your friend's toy.
- _____4. Tearing pages from a library book.
- _____ 5. Emptying your tray in the garbage.
- ____6. Drawing on a school wall.






Circle the things that may cause dangerous play.





When we are teased, we feel bad and sometimes mad inside, Instead of teasing others, we can become friends!



Directions for Maze:

Rupert was teasing Marie and hurt her feelings. Now he wants to be friends again. Help him solve his problem by getting both of them through the maze by sharing, listening and apologizing until they are friends again.

Intolerance Help Rupert and Marie Find their way through the maze so that they can become friends again DERSTAND POINTING CALL NAME RIENDS AGAIN!

Have you ever felt left out because you



were different? When you were left out how did you feel?

FILL IN THE MISSING LETTERS TO SEE HOW OTHERS FEEL WHEN YOU LEAVE THEM OUT.

- F I. LONE
- **E** 2. S_D

Ε


L

Ν

S

- I 3. A_GRY
- **G** 4. UPSE_
 - 5. MA__

TAKE ONE OF THE FEELINGS ABOVE AND DRAW IT IN THE FACE CIRCLE BELOW.



Just because some people we know are different does not mean we should not let them join in.



List some ways to make sure everyone gets along.

Unscramble the words to see what the messages are.

EW ANC LAL PALY TGOTEHRE.

EW NAC LLA EB FIRENSD.







Learn to Play Fair

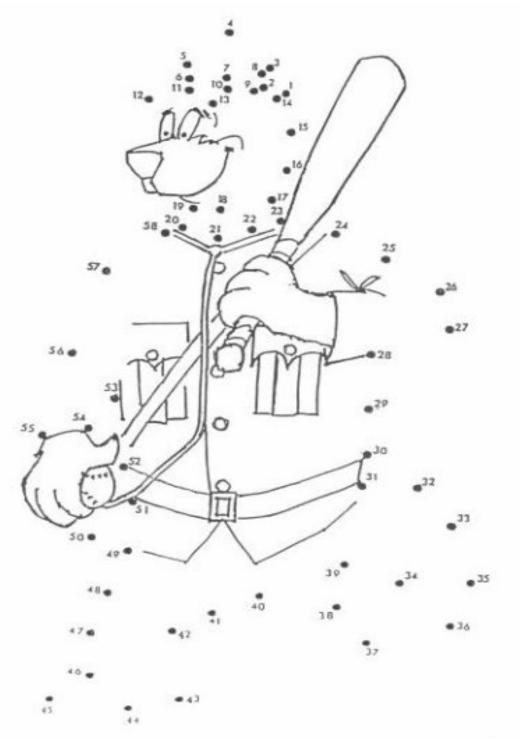
Here are some things that you can do instead of fighting.








Good Sportsmanship



CONNECT THE DOTS!!!





Make Sure Your Winter is a Safe One

Having fun is important ... so is keeping safe! Remember the following safety tips when playing outdoors this winter:

Never play on or near snow banks that are close to overhead power lines and substations! When snowmobiling, be especially cautious of guy wires which may not be as noticeable during winter conditions.

Never enter a substation yard! Climbing a substation fence or making contact with electrical equipment is extremely dangerous and can result in serious injury or death.

Don't get caught on thin ice. Water reservoirs around hydroelectric generating plants are not safe for recreational activities due to changing water levels. Avoid these reservoirs and always respect posted danger signs and fenced areas.

Safety is our priority. Make it yours too!

www.newfoundlandpower.com

